

Notes: 1- This drawing is not for construction; 2- All Dimension are in millimeters; 3- This drawing has been drawn to scale for This drawing has been drawn to scale for the purposes of obtaining local authority approval. Dimensions are not to be scaled directly from drawings;
 All dimensions are to be checked on site and the Structural Engineer is to be inform of any discrepancies before construction commences;
 All structural elements to be agreed with local authority Building Control prior to commencement of works.
 All references to drawings refer to current revision of that drawing;
 The Copyright of this drawing belongs to Revive Renovations & Licensing.
 Attention is drawn to the provisions of the party wall act 1996. Legal boundaries should

party wall act 1996. Legal boundaries should be determined by others.

FOR PLANNING ONLY

700+

Planning Approvals In The Borough Of Wandsworth

400+

Planning Approvals In All Other SW Boroughs

450+

Planning Approvals In All Other London Boroughs



Revive Renovations

Planning Consultancy Planning Applications Drawings & Appeals

revive-renovations.com 0208 914 7877

reception.revive@outlook.com

3 NEW CLOSE - SW19 2SX

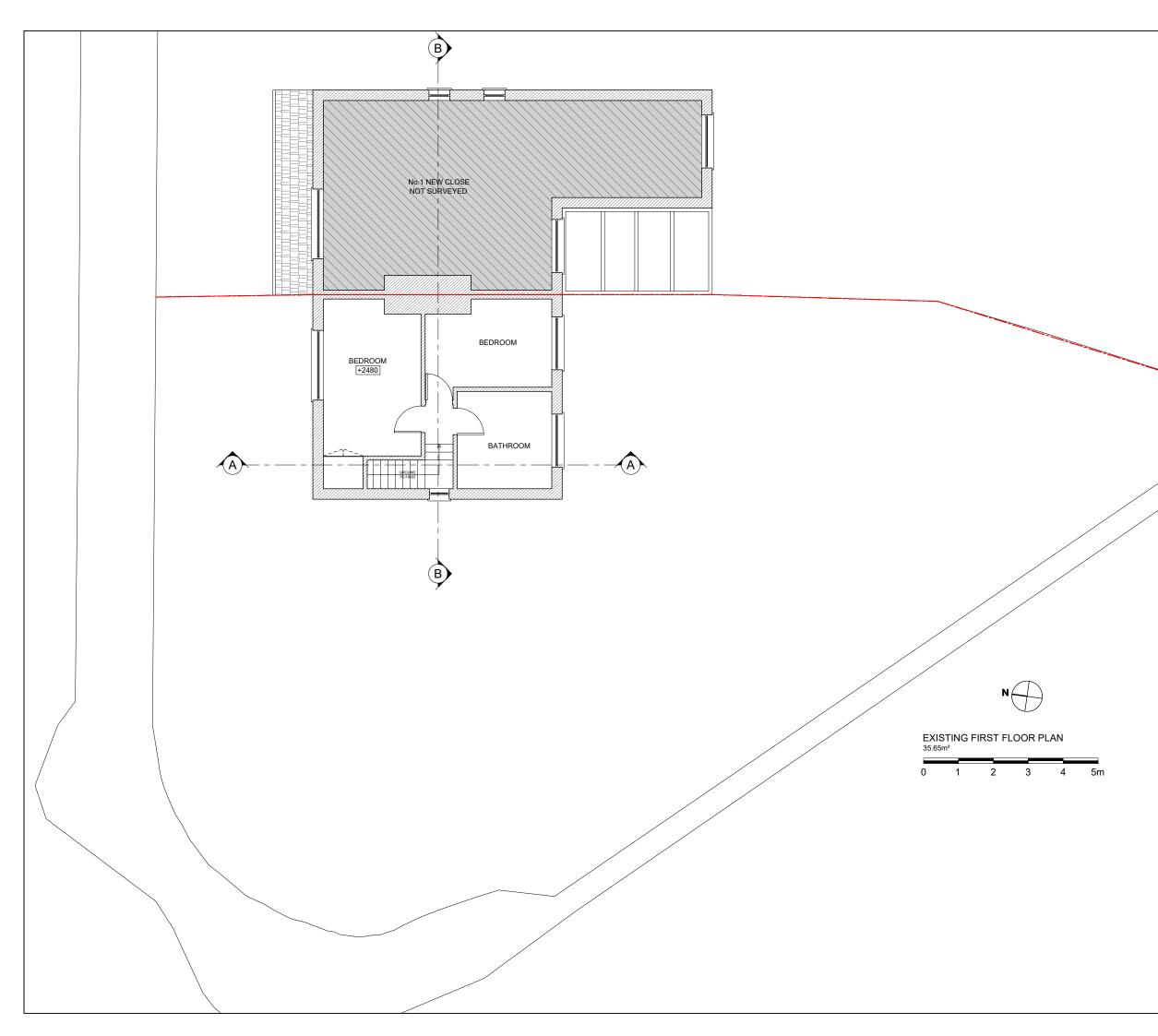
FULL PLANNING APPLICATION

Two storey side and rear extensions, roof extension a conversion of property into 5 flats (2 x 3-bed, 2 x 2-bed, 1 x 1-bed/1-person) with associated outside amenity space and secure/covered cycle and refuse storage

drawing title

EXISTING FLOOR PLANS

date		scale		dwn
June 2022		1:100@A3		AD
drawing number	sheet no.		rev	
02	02 of 27		-	



Notes: 1- This drawing is not for construction; 2- All Dimension are in millimeters; 3- This drawing has been drawn to scale for This drawing has been drawn to scale for the purposes of obtaining local authority approval. Dimensions are not to be scaled directly from drawings;
 All dimensions are to be checked on site and the Structural Engineer is to be inform of any discrepancies before construction commences;
 All structural elements to be agreed with local authority Building Control prior to commencement of works.
 All references to drawings refer to current revision of that drawing;
 The Copyright of this drawing belongs to Revive Renovations & Licensing.
 Attention is drawn to the provisions of the party wall act 1996. Legal boundaries should

party wall act 1996. Legal boundaries should be determined by others.

FOR PLANNING ONLY

700+

Planning Approvals In The Borough Of Wandsworth

400+

Planning Approvals In All Other SW Boroughs

450+

Planning Approvals In All Other London Boroughs



Revive Renovations

Planning Consultancy Planning Applications Drawings & Appeals

revive-renovations.com 0208 914 7877

reception.revive@outlook.com

3 NEW CLOSE - SW19 2SX

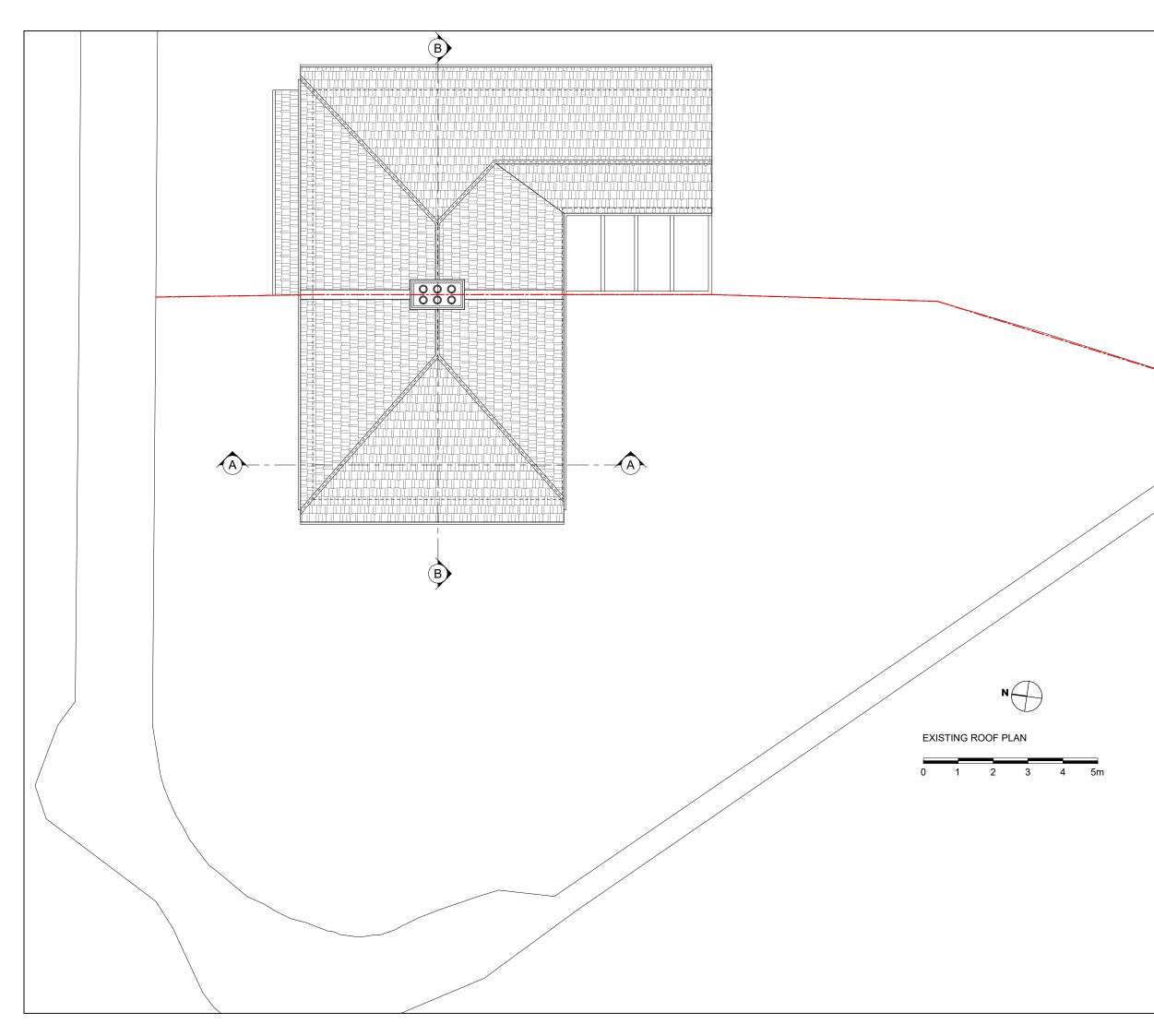
FULL PLANNING APPLICATION

Two storey side and rear extensions, roof extension a conversion of property into 5 flats (2 x 3-bed, 2 x 2-bed, 1 x 1-bed/1-person) with associated outside amenity space and secure/covered cycle and refuse storage

drawing title

EXISTING FLOOR PLANS

date		scale		dwn
June 2022		1:100@A3		AD
drawing number	sheet no.		rev	
03	03 of 27		-	



Notes: 1- This drawing is not for construction;

2- All Dimension are in millimeters;3- This drawing has been drawn to scale for

3- This drawing has been drawn to scale for the purposes of obtaining local authority approval. Dimensions are not to be scaled directly from drawings;
4- All dimensions are to be checked on site and the Structural Engineer is to be inform of any discrepancies before construction commences;
5- All structural elements to be agreed with local authority Building Control prior to

5 - All structural elements to be agreed with local authority Building Control prior to commencement of works.
6 - All references to drawings refer to current revision of that drawing;
7 - The Copyright of this drawing belongs to Revive Renovations & Licensing.
8 - Attention is drawn to the provisions of the end using exclusion and the provisions of the

party wall act 1996. Legal boundaries should be determined by others.

FOR PLANNING ONLY

700+

Planning Approvals In The Borough Of Wandsworth

400+

Planning Approvals In All Other SW Boroughs

450+

Planning Approvals In All Other London Boroughs



Revive Renovations

Planning Consultancy Planning Applications Drawings & Appeals

revive-renovations.com 0208 914 7877

reception.revive@outlook.com

3 NEW CLOSE - SW19 2SX

FULL PLANNING APPLICATION

Two storey side and rear extensions, roof extension a conversion of property into 5 flats (2 x 3-bed, 2 x 2-bed, 1 x 1-bed/1-person) with associated outside amenity space and secure/covered cycle and refuse storage

Irawing title

EXISTING FLOOR PLANS

date		scale		dwn
June 2022		1:100@A3		AD
drawing number	sheet no.		rev	
04	04 of 27		-	



Notes: 1- This drawing is not for construction;

2- All Dimension are in millimeters;3- This drawing has been drawn to scale for the purposes of obtaining local authority approval. Dimensions are not to be scaled

approval. Dimensions are not to be scaled directly from drawings;
4- All dimensions are to be checked on site and the Structural Engineer is to be inform of any discrepancies before construction commences;
5- All structural elements to be agreed with local authority Building Control prior to commencement of works.
6- All references to drawings refer to current revision of that drawing;
7- The Copyright of this drawing belongs to Revive Renovations & Licensing.
8- Attention is drawn to the provisions of the party wall act 1996. Legal boundaries should

party wall act 1996. Legal boundaries should be determined by others.

FOR PLANNING ONLY

700+

Planning Approvals In The Borough Of Wandsworth

400 +

Planning Approval In All Other SW Boroughs

450+

Planning Approval In All Other London Boroughs



Revive Renovations

Planning Consultancy Planning Applications Drawings & Appeals

revive-renovations.com 0208 914 7877

reception.revive@outlook.com

3 NEW CLOSE - SW19 2SX

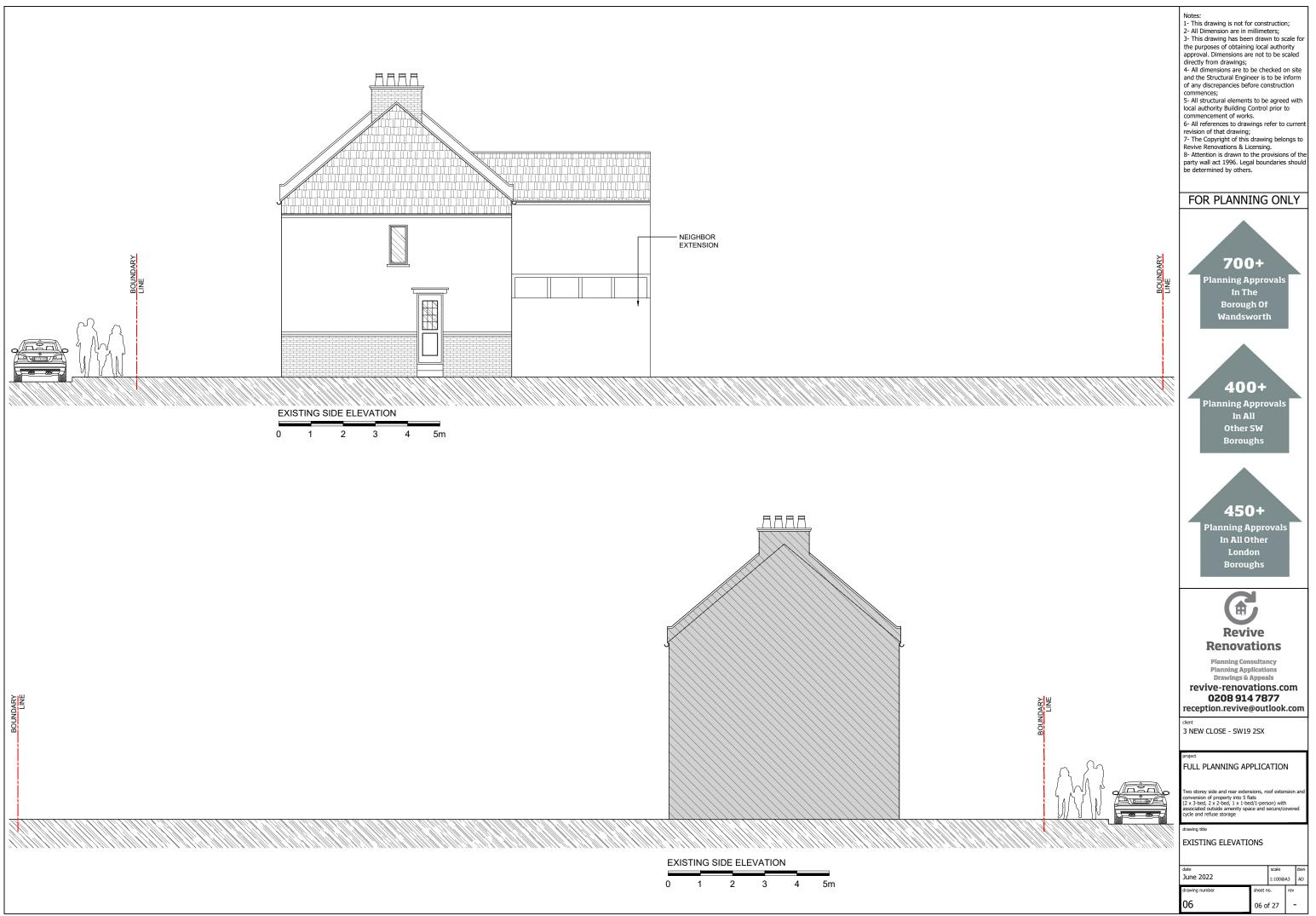
FULL PLANNING APPLICATION

Two storey side and rear extensions, roof extension a conversion of property into 5 flats (2 x 3-bed, 2 x 2-bed, 1 x 1-bed/1-person) with associated outside amenity space and secure/covered cycle and refuse storage

drawing title

EXISTING ELEVATIONS

date		scale		dwn
June 2022		1:100@A3		AD
drawing number	sheet no.		rev	
05	05 of 27		-	



		_
ving number	sheet no.	
5	06 of 27	



Notes: 1- This drawing is not for construction; 2- All Dimension are in millimeters; 3- This drawing has been drawn to scale for This drawing has been drawn to scale for the purposes of obtaining local authority approval. Dimensions are not to be scaled directly from drawings;
 All dimensions are to be checked on site and the Structural Engineer is to be inform of any discrepancies before construction commences;
 All structural elements to be agreed with local authority Building Control prior to commencement of works.
 All references to drawings refer to current revision of that drawing;
 The Copyright of this drawing belongs to Revive Renovations & Licensing.
 Attention is drawn to the provisions of the party wall act 1996. Legal boundaries should

party wall act 1996. Legal boundaries should be determined by others.

FOR PLANNING ONLY

700+

BOUNDARY LINE

Planning Approvals In The Borough Of Wandsworth

400+

Planning Approval In All Other SW Boroughs

450+

Planning Approval In All Other London Boroughs



Revive Renovations

Planning Consultancy Planning Applications Drawings & Appeals

revive-renovations.com 0208 914 7877

reception.revive@outlook.com

3 NEW CLOSE - SW19 2SX

FULL PLANNING APPLICATION

Two storey side and rear extensions, roof extension a conversion of property into 5 flats (2 x 3-bed, 2 x 2-bed, 1 x 1-bed/1-person) with associated outside amenity space and secure/covered cycle and refuse storage

drawing title

EXISTING SECTION A-A & B-B

date		scale		dwn
June 2022		1:100@A3		AD
drawing number	sheet no.		rev	
07	07 of 27		-	