



- Notes: 1- This drawing is not for construction;
- 2- All Dimension are in millimeters; 3- This drawing has been drawn to scale for
- the purposes of obtaining local authority approval. Dimensions are not to be scaled
- directly from drawings;
 4- All dimensions are to be checked on site
 and the Structural Engineer is to be inform of any discrepancies before construction commences;
 5- All structural elements to be agreed with
- local authority Building Control prior to commencement of works.
- 6- All references to drawings refer to current revision of that drawing; 7- The Copyright of this drawing belongs to Revive Renovations & Licensing.
- 8- Attention is drawn to the provisions of the party wall act 1996. Legal boundaries should be determined by others.

FOR PLANNING ONLY



400+ In All Other SW Boroughs

450+ In All Other



Planning Consultancy Planning Applications
Drawings & Appeals revive-renovations.com

0208 914 7877 reception.revive@outlook.com

3 NEW CLOSE - SW19 2SX

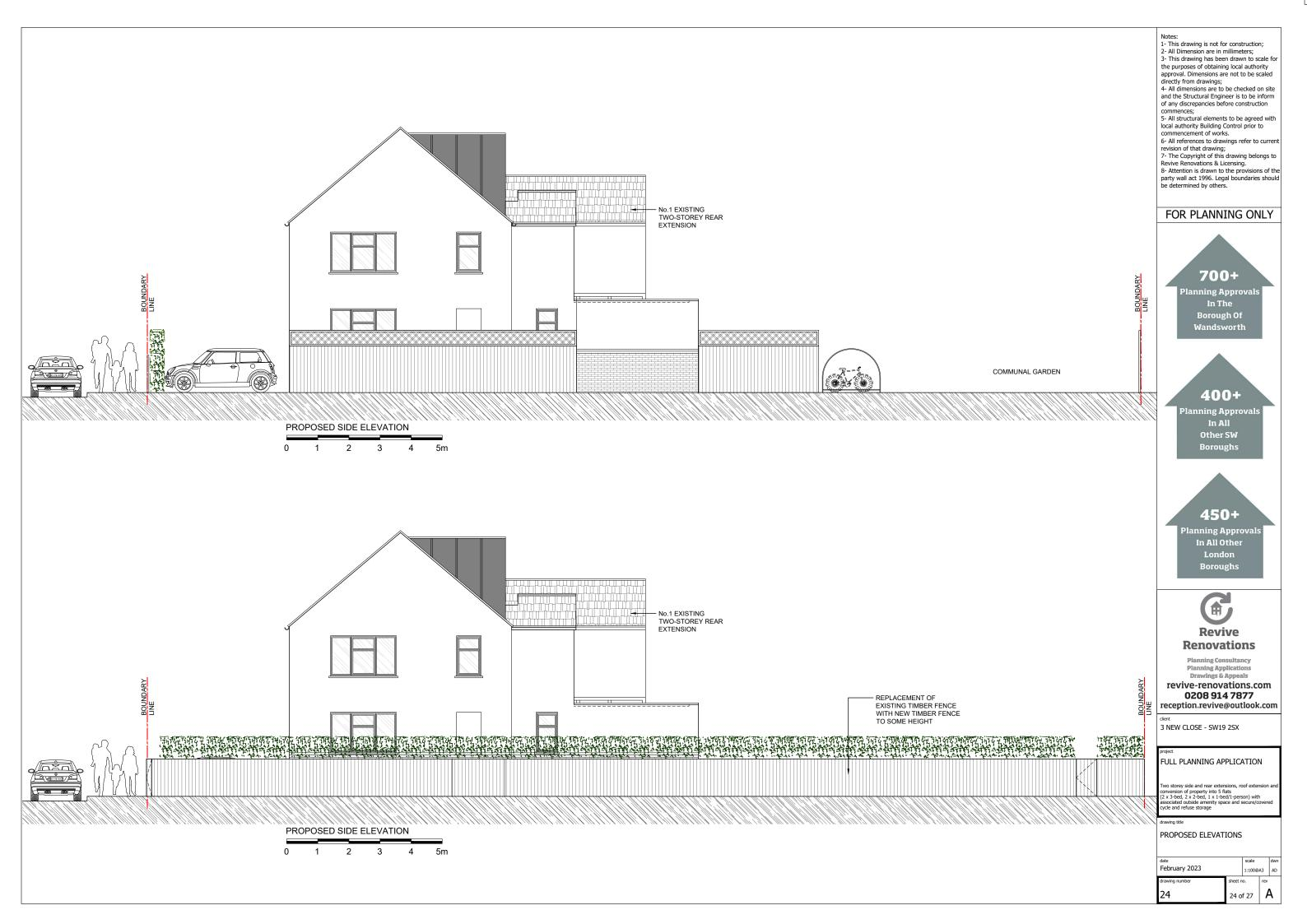
FULL PLANNING APPLICATION

Two storey side and rear extensions, roof extension a conversion of property into 5 flats (2×3 -bed, 2×2 -bed, 1×1 -bed/1-person) with associated outside amenity space and secure/covered cycle and refuse storage

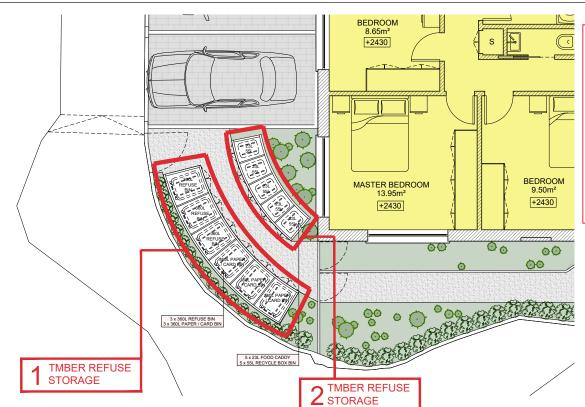
PROPOSED ELEVATIONS

date		scale		dw	
February 2023		1:100@A3		AD	
drawing number	sheet n	10.	rev		
22	22 o	22 of 27		Α	









BIN STORAGE LOCATION PLAN SCALE 1:100

==23L ==23L 551= 3605 REFUSE BIN= REFUSE BIN² 360L REFUSE BIN 360L PAPER 360L PAPER 360L PAPER 3 x 360L REFUSE BIN 3 x 360L PAPER / CARD BIN 5 x 23L FOOD CADDY 5 x 55L RECYCLE BOX BIN

No.1 & No.2 TIMBER STORAGE PLAN SCALE 1:50

SPD Refuse and recyclables in developments Appendix B states that multi-unit developments must have sufficient space of no less than 120 litres per household for residual waste plus 120 litres per household for mixed recyclables must be provided.

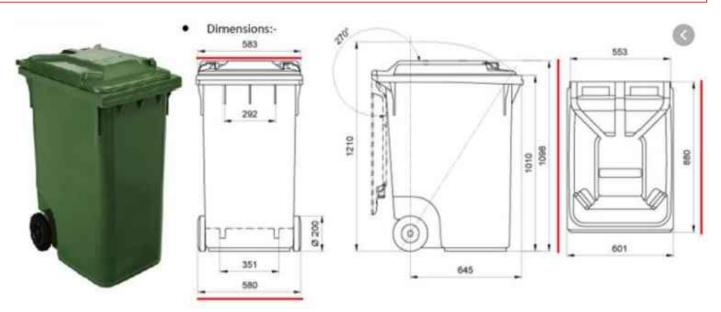
5 flats:

Over 180 Litres of refuse allocated for each flat in shared 3 x 360 litre euro bins

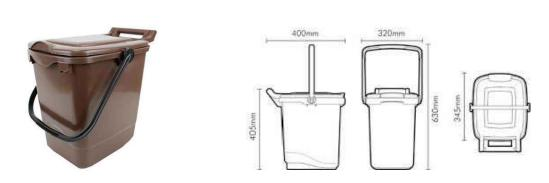
Over 180 Litre of paper and card recyclables allocated for each flat in shared 3 x 360 litre euro bins

5 x 55 litre green box for recyclables

5 x 23 litre outdoor food caddies



DIMENSIONS OF360 LITRE EURO BIN



DIMENSIONS OF 23 LITERS OUTDOOR FOOD BIN



EXAMPLE OF TIMBER REFUSE STORAGE



55 LITRE RECYCLE BOX & DIMENSIONS

CAPACITY	55 LITRE
WIDTH	630mm
DEPTH	390mm
HEIGHT	355mm

- Notes: 1- This drawing is not for construction;
- 2- All Dimension are in millimeters;3- This drawing has been drawn to scale fo the purposes of obtaining local authority approval. Dimensions are not to be scaled directly from drawings;
- All dimensions are to be checked on site and the Structural Engineer is to be inform of any discrepancies before construction
- commences;

 5- All structural elements to be agreed with local authority Building Control prior to commencement of works.
- 6- All references to drawings refer to curren revision of that drawing; 7- The Copyright of this drawing belongs to Revive Renovations & Licensing.
- 8- Attention is drawn to the provisions of the party wall act 1996. Legal boundaries should be determined by others.

FOR PLANNING ONLY

700+ In The Borough Of

> 400+ In All Other SW **Boroughs**

> 450+ nning Approva



Planning Consultancy Planning Applications
Drawings & Appeals

revive-renovations.com 0208 914 7877 reception.revive@outlook.com

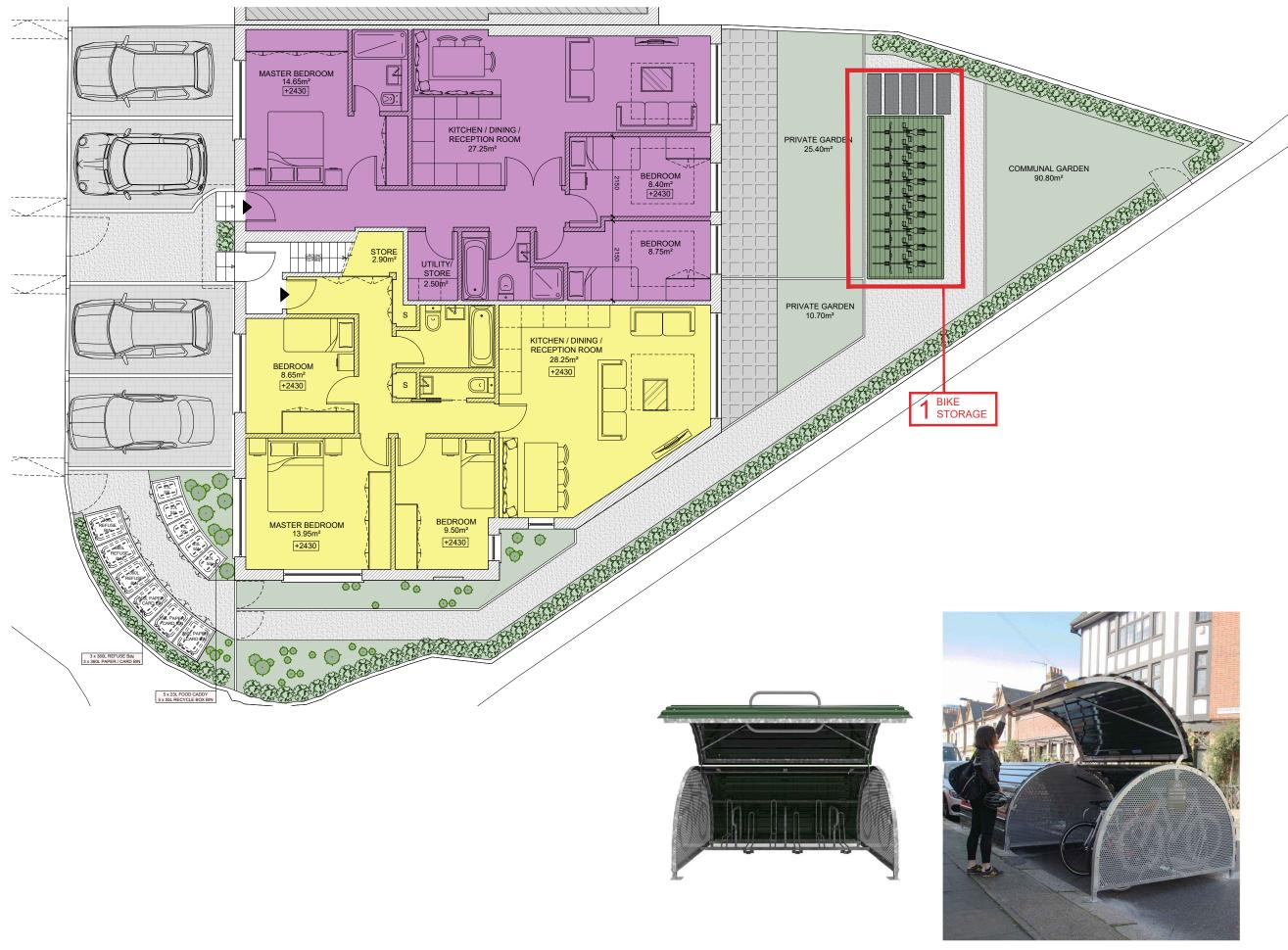
3 NEW CLOSE - SW19 2SX

FULL PLANNING APPLICATION

Two storey side and rear extensions, roof extensic conversion of property into 5 flats (2×3 -bed, 2×2 -bed, 1×1 -bed/1-person) with associated outside amenity space and secure/coverycle and refuse storage

PROPOSED REFUSE STORAGE

date		scale		dwn
February 2023			1:100@A3	
drawing number	sheet no.		rev	
26	26 of 27		Α	



EXAMPLE OF BIKE STORAGE

- Notes: 1- This drawing is not for construction;
- 2- All Dimension are in millimeters; 3- This drawing has been drawn to scale for
- the purposes of obtaining local authority approval. Dimensions are not to be scaled directly from drawings;
- 4- All dimensions are to be checked on site and the Structural Engineer is to be inform of any discrepancies before construction commences;
 5- All structural elements to be agreed with
- local authority Building Control prior to commencement of works.
- 6- All references to drawings refer to current revision of that drawing; 7- The Copyright of this drawing belongs to Revive Renovations & Licensing.
- 8- Attention is drawn to the provisions of the party wall act 1996. Legal boundaries should be determined by others.

FOR PLANNING ONLY



400+ In All Other SW **Boroughs**

450+ Planning Approval In All Other



Planning Consultancy Planning Applications
Drawings & Appeals

revive-renovations.com 0208 914 7877 reception.revive@outlook.com

3 NEW CLOSE - SW19 2SX

FULL PLANNING APPLICATION

Two storey side and rear extensions, roof extension conversion of property into 5 flats (2 x 3-bed, 2 x 2-bed, 1 x 1-bed/1-person) with associated outside amenity space and secure/coverecycle and refuse storage

PROPOSED BIKE STORAGE

	date February 2023 drawing number sheet n		scale 1:100@A3		d\ A
	27	27 of 27		A	